† CollegeBoard

College Board Opportunity
Scholarships—Overview
and How to Sign Up

Classroom Guidance Series for Counselors



Today, we will cover the following ...

- Overview of College Board Opportunity Scholarships
- **02** Review of cb.org/opportunity
- **03** Steps for Signing Up
- 04 View of the Student Dashboard

Overview of College Board Opportunity Scholarships

1

Purpose

To help students navigate the college planning process

To reward their efforts and actions with chances to earn scholarships

2

Eligibility

Juniors and seniors who attend high school in the U.S., Puerto Rico, U.S. territory, and DoDea (Department of Defense Educational Activity) schools 3

Criteria

No minimum GPA or test scores

No citizenship requirements

No application, essay, or letters of recommendation

Half of the scholarships are awarded to students from families with an income of \$60,000 or less 4

Key Steps

Build Your College List

Practice for the SAT®

Explore Scholarships

Strengthen Your College List

Complete the FAFSA®

Apply to Colleges



Six Key Action Steps

Build Your College List

Build a college list with at least 6 schools on BigFutureTM.

2 Practice for the SAT

Start preparation for test day by completing one
Timed Mini Section or one Diagnostic Quiz on
Official SAT Practice on Khan Academy®.

3 Explore Scholarships
Use College Board Scholarship Search to explore a list of scholarships personalized for you, based on your background, achievements, and future plans.

4 Strengthen Your College List

Strengthen your college list on BigFuture with a minimum of 1 safety, 2 match, and 3 reach schools.

5 Complete the FAFSA
Fill out the FAFSA form to apply for financial aid.

Apply to Colleges

Apply to at least two colleges you want to attend.

Four Simple Steps to Signing Up







Click "Earn Scholarships" button

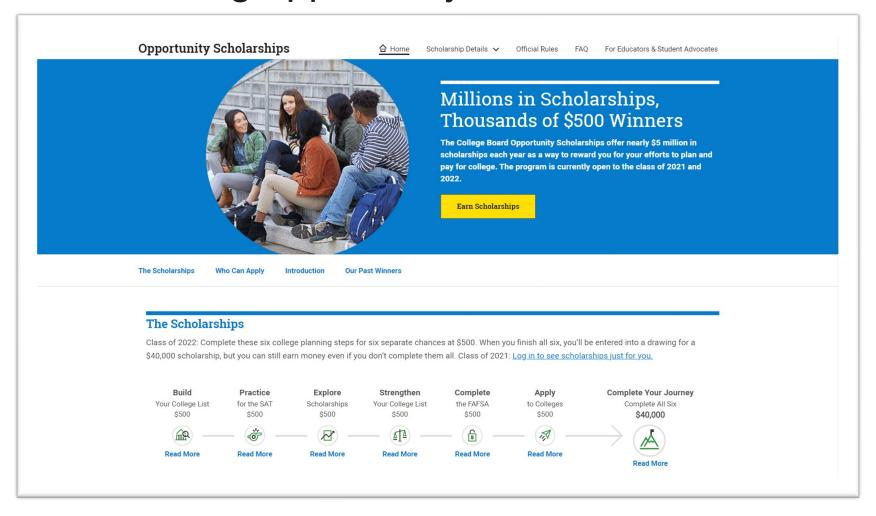


Sign in to or create College Board account

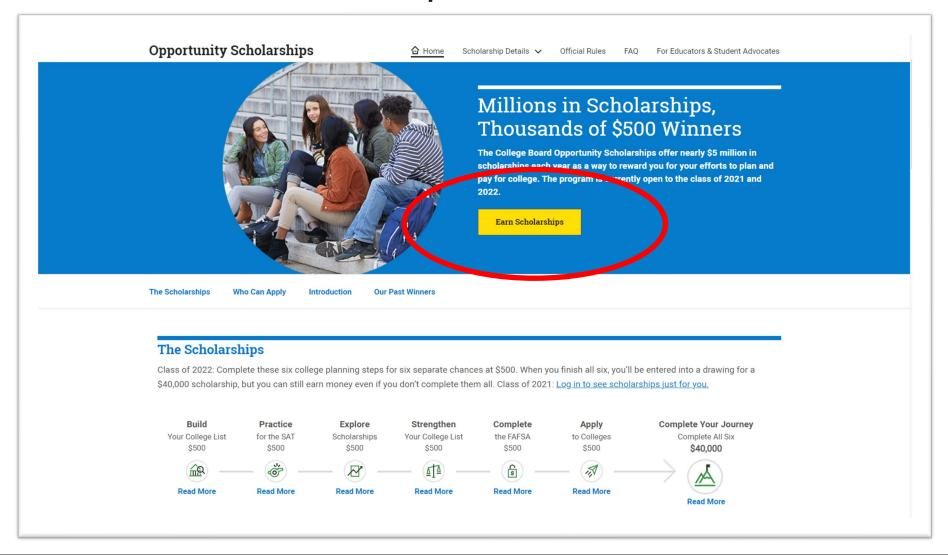


Agree to Official Rules

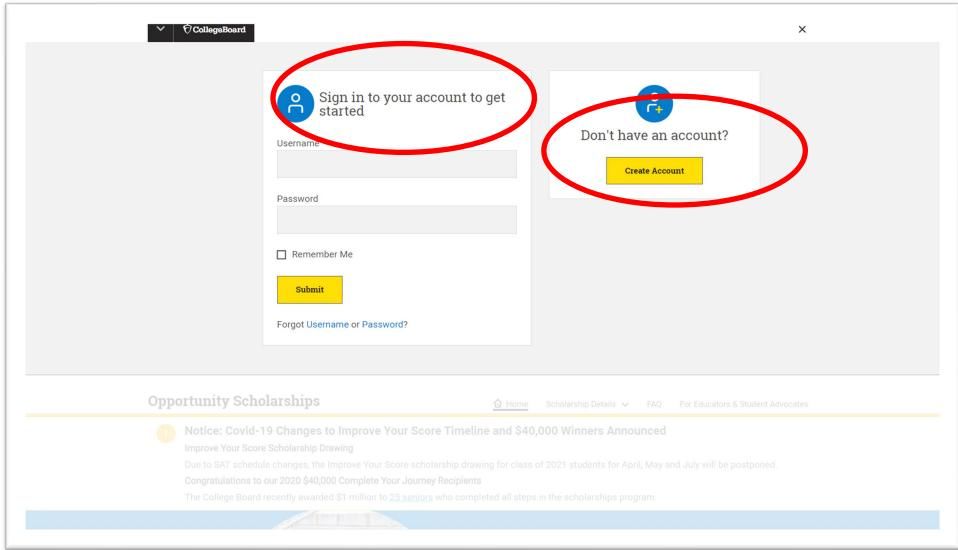
Step One: Go to cb.org/opportunity



Step Two: Click "Earn Scholarships" button

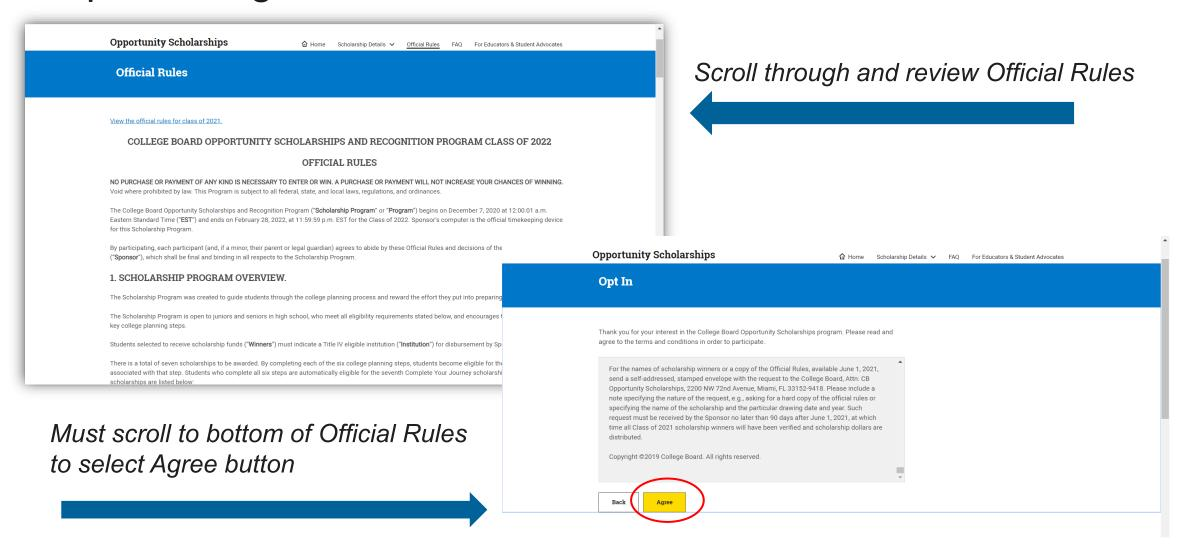


Step Three: Sign in to or create College Board account





Step Four: Agree to Official Rules





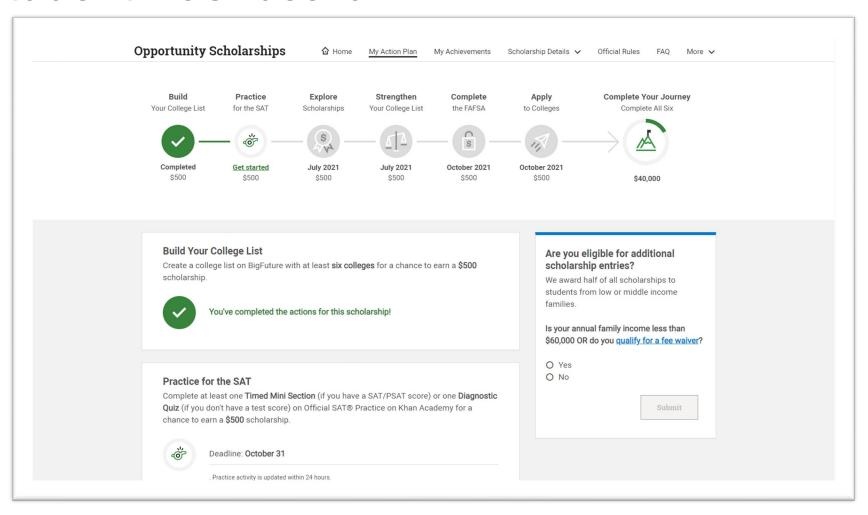
Features of the Student Dashboard

Highlights steps that are open

Track which steps you have entries for

Get overview and tips for each step

Get notifications if you have won scholarships



Congratulations!

You Have Signed Up for the College Board Opportunity Scholarships!

Next step: Build Your College List